

Mission Documents



Step One Print It

Print this document, each page one a single piece of paper. You'll need the individual pages.

The following pages contain the "Training Mission" as well as Mission 1: "Central Station"

Step Two Work Together

Escape Team is the most fun when played with 2-4 players.

Every mission has different phases. The solution code of each phase must be entered in the ESCAPE TEAM app, in order, beginning with Phase 1.

However, we recommend to spread all of the mission's pages on the table, working on them together in parallel.

Step Three


Be Prepared

Every mission's overview has a list of required material (scissors, pens. ...). Make sure that everythigh is available. We recommend using colourful, easily distinguishable pens. Also, pencils and erasers could be useful...

Step Four Get Ready

Start the ESCAPE TEAM app. The game's story is told through audio messages and sounds will notify you of new clues, so activate sound* on your device. In the app. choose your mission to let your adventure begin.

*Should you be using an iPhone,
make sure to also bring the
'mute switch' on the device's
side, right above the volume
buttons, into the 'sound
activated' position



832982-3248072390-234 ESCAPE TEAM-2348623-2



Training Mission

01 05

Max 10 Mins

2-4 Players

Scissors. Pens, Paper

This is a really easy mission, introducing you to the basics of ESCAPE TEAM. If you do not make it in time, never think about disarming a real bomb...



FOOLS!

This bomb is disarmed in THREE PHASES. I bet you're not going to finish even the first one. If you really want to try. go ahead. Every single one of my puzzles leads to a FIVE DIGIT CODE for its phase. If you think that you solved a phase, enter its code into the app and confirm it by pressing. OK.*

*If you enter a code wrong, there will be a time penalty, of course! Tick-tock!

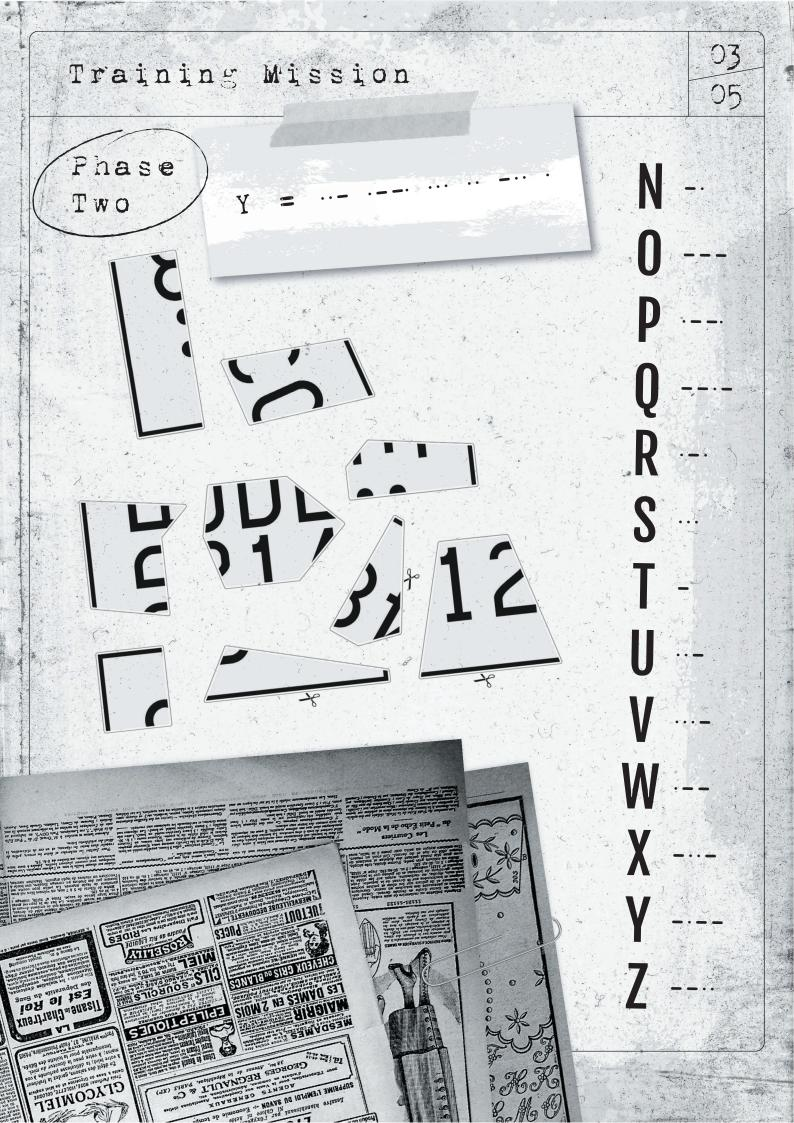


Training Mission

02




832982-3248072390-23486 ESCAFE TEAM-2348623-234 05.1.4E-18



Training Mission

04



Bonus Mission

Escape Team - we need your support, and we need it on social media! Post a selfie of yourself playing the game, tag our website www.escape-team.com, and send us a link to your post at mission@escape-team.com - we'll reward you with a coupon code that unlocks missions 2 to 4 ('Terminal', 'Elevator', and 'Rollercoaster') for free! Membership cards as props can be found below!


(Attention: These coupon codes work only (!) on Android devices. But surely you have someone in your circle of friends who owns an Android phone...?)















Mission Ol-Central Station 01

Easy/

Max 15 Mins

2-4 Players

Scissors, Pens, Paper This mission tests your team-play abilities. Work cooperatively, let others know what you re thinking, stay calm and you won't have any problems with this bomb.

82-3248072390

athe Give Bid Bewspane

Phase One

> Black Rook from a2 to al.

832982-324807 ESCAPE TEAM-23





Phase Three


Our code consists of the disits 0, 3, 4, 5 and 8. But of the 5's right, but not necessarily directly next to it. 0 and 5 is between the two numbers that usually follow it. The two disits on the right add up from b3 to b5. Black Bishop


Do not forget: Gamma falls onto Kappa and Epsilon falls onto Beta.

Always consider the flipside.

Phase Four

Black Rook from c2 to cl
White Bishop from h3 to 54
White Bishop from h7 to f5
Black Bishop from a4 to c4
White Queen from cl to bl
Black Rook from cl to bl
White Bishop from 54 to f3
White Bishop from f5 to e6
White Rook from h1 to el
Black ...








Mission Ol: Central Station

05



Temporarily fold the space-time continuum in the following ways: continuum in the following ways: Eta falls onto Jota, Alpha falls onto Delta. onto Zeta, Lambda falls onto Delta.

832982-3248 ESCAPE TEÂM



Black Rook from b2 to a2